Guide to Handshake at BCC (Mobile App)

BCC's Job and Internship Board


Download Handshake to your phone. Use the QR below



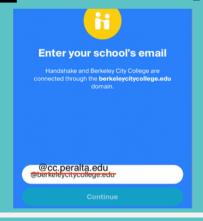
Open the app and search for "Berkeley City College"



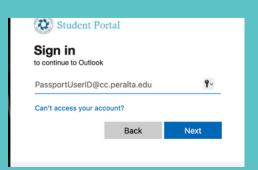
Select "Email Address"



Enter your student *email address (@cc.peralta.edu)*



Confirm your email by signing into your student email account



Return to your Handshake app.
Build your profile following the easy step by step guide.

Pro Tip Turn notifiaions on to see what internship, job, and event opporunities are coming up!

Guide to Handshake at BCC (Website)

BCC's Job and Internship Board

Scan QR

or



*Enter student email (studentID@cc.peralta.edu)

BERKELEY CITY COLLEGE
TRANSFORMING LIVES

Berkeley City College

BCC Students

You can also sign in with your email address.
(Phase use your adu address, a popicados)

Go to:

berkeleycitycollege.joinhandshake.com

Handshake will send a confrimation email to your student email. Log into your student email and confirm your Handshake

Handshake account.



Return to Handshake website and set up your account!

berkeleycitycollege.joinhandshake.com



Search for job and internship opportunities using the "jobs" button. *Pro Tip* use the filter to serach for jobs in your major, location, and much more.



Handshake has so much to offer, explore the events page to find events from outside companies and BCC. Continue building your profile and making connections!

*Only use student email, not personal email address.